

Information for Faculty Workers





THANK YOU FOR **VOLUNTEERING! WE** WOULDN'T BE ABLE TO HAVE **A SUCCESSFUL GRADUATION** WITHOUT YOU!





LEWISVILLE HIGH SCHOOL GRADUATION INFORMATION The Ford Center at The Star 9 Cowboys Way, Frisco, TX 75034 May 30, 2021 at 1:00 pm https://www.thestarinfrisco.com/ford-center/guest-information/





GRADUATION WILL BE LIVE-STREAMED

- The link to the live-stream feed for graduation will be found here: <u>http://bit.ly/2021LHSLIVEGRAD</u>
- Guest Information for the Star: <u>https://www.thestarinfrisco.com/ford-</u> <u>center/guest-information/</u>



Lewisville High School's GRADUATION 2021 WHAT TO WEAR?



- Your regalia will be given to you today!
- Please hang up and lightly iron gown with something between the iron and the gown to remove wrinkles! If raining, cover with plastic or rain will stain it.
- ALSO, Jostens wants you to keep the cap, gown, and tassel each year to wear at graduation.
 However, the hood that drapes around your neck and down your back will need to be returned to the locker room area before you leave!



Lewisville High School's GRADUATION 2021 WHAT TO WEAR?



- Men, please wear shirt, tie, dress slacks and dress shoes.
- Ladies please wear a dress or anything shorter than the length of the gown. My capri's worked great! You can also wear black slacks.
- THEY WON'T ALLOW SPIKED HEELS so wear flat shoes or wedges.



Lewisville High School's GRADUATION 2021 MASKS



- We will need to wear our masks and an LHS Mask will be provided to you when you get to the locker rooms.
- Graduates will also receive an LHS mask at check in at the dock

RESTROOMS

- Faculty Restrooms are in the locker rooms
- Student Restrooms are located on the left hallway (the pink and yellow hallway)





BUS RIDERS TO GRADUATION BUS RIDERS WILL MEET AND CHECK IN WITH CASEY EDWARDS AT 10:45AM ON SUNDAY, MAY 30

Casey Edwards - ORGANIZER
Nancy AdamsJacole INancy AdamsJacole ICheryl BabbReachelChristina BarrientosBlair GrMichaela BeardenLois HaSamantha BumpassMelissaMike CampbellKaitlin IDawn ChegwiddenLaurenKristen ClarkEmma LValerie CooperKelly LaLes DodsonA. Funm

Jacole Elliott Reachelle Francis Blair Green Lois Hardaway Melissa HEINZ Kaitlin Hoving Lauren Johnson Emma Labedis Kelly Lancaster A. Funmi Nwokolo

Keri Page Kathi Polykandriotis Blanca Robison Holly Schnitzius Andrea Sholin Thomas Smith Julie Waid Julie Williams James Zauner





PARK IN THE BAYLOR PARKING GARAGE BY 10:30AM AND CROSS THE STREET TO THESE BLUE DOORS. As long as you have your regalia, they will allow you to enter. Go in the doors and take your first left to the elevator – Ground floor. Come off the elevator and go straight until you end and take a right to the locker

rooms.







The locker rooms have storage for you to place your purses and prepare for graduation. Restrooms are in the locker rooms as well.

You will pick up your packet of cards and row lists in the locker room or around the corner at the small meeting room. But head to the locker room first





YOU ARE THE FINAL CHECK FOR YOUR ROW:

- Get your packet, cards, and <u>student diplomas</u>.
 Check all cards against your page of students.
- Use the sheet of names to line them up. Your cards will be in the order they should line up. (Even the reverse side)
- Hand out the cards. If a student has a difficult name to pronounce then direct them to the announcer table by the dock check in. They will make a notation on the card





- Tell the students that once they are put in their order, they must stay put and not move.
- Once you have them in order, do a check for attire. (see checklist in envelope)
- If you have no-show students, carry the extra cards with you and give them to Ariana or the Staff at your entrance so they can give to the students that come in late.





- Please check top of hat and make sure that it is straight and not hanging off the back of the head.
 Mrs. Stamey has extra bobby pins and safety pins if needed at the supply table by the dock.
- Check for writing or decoration on top of hat. No decorations are allowed.
- Make sure everyone had a tassel and it is on the right. Show them the diploma packet and tell them to not leave you until you have given it to them at the end of the ceremony, or right before we walk out.
- Make sure they don't have gum!!!





DRESS CODE FOR GRADUATES – no spiked CHECK TO MAKE SURE THE GOWNS ARE THE SAME COLOR!

- MALES: Male students must wear black dress pants, a collared white, button-down dress shirt and black or dark maroon bow or neck tie, and dress shoes.
- FEMALES: Female students must wear either a dress shorter than the gown or dress slacks with dress shoes or sandals. Per the Star, no spiked heels/pumps will be allowed. Wedges and sandals are ok as long as it doesn't have high spike heel. It is suggested to wear flat comfortable shoes on the turf.
- No t-shirts, jeans, shorts, spiked shoes will be permitted.





PLACEMENT OF MORTAR BOARD (CAP):

- Caps should be flat on top of head, not tilted back. The front goes pointed down over the forehead. Faculty will make sure all is correct, so bring some pins if needed to hold into place
- Tassel needs to be on the Right
- NO DECORATIONS ALLOWED ON CAP





- Check for white dress shirt buttoned up and they MUST have on a tie. (We have extra ties by the dock as well as pants and shirts)
- Make sure gown is zipped all the way up and there is nothing under gown (beach balls, or gags) that will cause a distraction.
- Remind them that this is a formal ceremony...no standing on chairs at end.
- Once you have checked the students, fold up the sheet of names and carry it with you to stick in your program in your seat.





HONOR CORDS AND STOLES

- Only school issued and approved honor cords, stoles and medals will be allowed.
- Faculty MUST check for flowers around neck, large stoles of multiple colors, and any other non formal cord or stole.
- FACULTY will check for dress code, honor cords/stoles, and make sure no decorations are on your caps/mortar boards.
- NO GUM WILL BE ALLOWED IN THE STAR, SO PLEASE THROW AWAY BEFORE GETTING THERE.





THE SECURITY AT THE STAR WILL NOT ALLOW ANYONE IN THE FACILITY THAT ARE WEARING SPIKED HEELS. *WEDGES AND THICK SHORTER HEELS ARE ALLOWED.





Make sure to tell them when I come to get the row, to put program on floor in front and bring their white name card with them to the stage!





ENTERING. SEATING, EXTING





ENTERING AND SEATING: Find out what side you will enter graduation and where you will be sitting on this link. This link will be available Friday, May 21 at 10am after Mandatory Graduation Practice:

http://bit.ly/LHSGRAD21





FIND YOUR COLOR SECTION! THE ENTRANCE TO THE STAR IS ON THE PINK AND YELLOW SIDE

PINK AND YELLOW COLOR SECTIONS:

• IF YOU ARE PINK OR YELLOW, YOU WILL HEAD TO THE HALLWAY ON YOUR LEFT

GREEN AND BLUE COLOR SECTIONS:

• IF YOU ARE GREEN OR BLUE, YOU WILL HEAD TO THE HALLWAY ON YOUR RIGHT!

Adams	ROW 23 SEAT 1 - BLUE
Alagood	ROW 2 - SEAT 18 - GREEN
Andrews	ROW 7 SEAT 1 - GREEN
Babb	ROW 11 - SEAT 18 - PINK
Barrientos	ROW 21 SEAT 1 - BLUE
Bearden	ROW 30 SEAT 1 - YELLOW
Brewer	ROW 22 SEAT 18 - BLUE
Bumpass	ROW 30 SEAT 18 - BLUE
Campbell	ROW 35 SEAT 18
Chegwidden	ROW 14 - SEAT 18 - GREEN
Clark	ROW 23 SEAT 18 - YELLOW
Cooper	ROW 5 - SEAT 18 - PINK
Dierschke	ROW 31 SEAT 18 - YELLOW
Dodson	ROW 15 - SEAT 18 - PINK
Doherty	ROW 6 - SEAT 1 - GREEN
Dunham	ROW 4 - SEAT 18 - GREEN
Edwards	ROW 14 - SEAT 1 - PINK
Edwards	ROW 31 SEAT 1 - BLUE
Elliott	ROW 17 - SEAT 1 - GREEN
Farra	ROW 32 SEAT 18 - YELLOW
Francis	ROW 32 SEAT 1 - YELLOW
Genova	ROW 24 SEAT 1 - YELLOW
Gilbreath	ROW 32 SEAT 18 - BLUE
Green	ROW 20 - SEAT 1 - YELLOW
Gustafson	ROW 18 SEAT 18 - BLUE
Hardaway	ROW 15 - SEAT 1 - GREEN
Haynes	ROW 17 - SEAT 18 - PINK
Heinz	ROW 7 - SEAT 18 - PINK
Hernandez	ROW 21 SEAT 18 - YELLOW
Hoving	ROW 33 SEAT 18 YELLOW
Isaac	ROW 6 - SEAT 18 - GREEN
Jennings	ROW 25 SEAT 18 - YELLOW
Jimenez	ROW 1 SEAT 2 - PINK
Johnson	ROW 12 - SEAT 1 - PINK
Johnson	ROW 20 SEAT 18 - BLUE
Jones	ROW 5 - SEAT 1 - GREEN
	AlagoodAndrewsBabbBarrientosBeardenBrewerBumpassCampbellChegwiddenClarkCooperDierschkeDodsonDohertyDunhamEdwardsEdwardsElliottFarraFrancisGenovaGilbreathGreenGustafsonHardawayHaynesHeinzHeinzJohnsonJohnsonJohnson

Courtney	Koder	ROW 33 SEAT 1 - BLUE
Emma	Labedis	ROW 27 SEAT 1 - BLUE
Jane 🛛 👘	Lackey	ROW 28 - SEAT 1 - YELLOW
Kelly	Lancaster	ROW 4 - SEAT 1 - PINK
Rita	Lasuzzo	ROW 16 - SEAT 1 - PINK
Jerhett	Lee	ROW 18 - SEAT 1 - YELLOW
Patry	Lerwick	ROW 25 SEAT 1 - BLUE
Debbie	Lewis	ROW 2 - SEAT 1 - GREEN
Bernette	Lindamood	ROW 1 - SEAT 1 - GREEN
Liana	Massengale	ROW 8 SEAT 1 - PINK
Shari Shari	Mayes	ROW 35 SEAT 1 -YELLOW
Loreen	Moreno	ROW 22 SEAT 1 - YELLOW
Daniel	Moser	ROW 1 - SEAT 18 - PINK
Lauryn	Neal	ROW 34 SEAT 1 - YELLOW
A. Funmi	Nwokolo	ROW 34 SEAT 1
Michael	Odle	ROW 3 - SEAT 18 - PINK
Keri	Page	ROW 28 SEAT 18 - BLUE
Tara	Pierce	ROW 4 - SEAT 1 - GREEN
Elizabeth	Pinkham	ROW 8 - SEAT 18 - GREEN
Kathi	Polykandriotis	ROW 9 - SEAT 1 - GREEN
Isabel	Ramirez	ROW 10 SEAT 18 - GREEN
Julie	Redus	ROW 12 - SEAT 18 - GREEN
Dawn	Richerson Chagnon	ROW 29 SEAT 1 - BLUE
Blanca	Robison	ROW 19 SEAT 18 - YELLOW
Alex	Rodriguez	ROW 13 - SEAT 1 - GREEN
Michael	Samuels	ROW 34 SEAT 18 - BLUE
Holly	Schnitzius	ROW 10 - SEAT 1 - PINK
Lauren	Seaman	ROW 34 SEAT 18 - YELLOW
Kimberly	Sheeran	ROW 6 - SEAT 1 - PINK
Andrea	Sholin	ROW 7 - SEAT 1 - PINK
Claudia	Smith	ROW 3 - SEAT 1 - GREEN
Thomas	Smith	ROW 26 SEAT 1 - YELLOW
Erin	Somers	ROW 5 - SEAT 1 - GREEN
Tessa	Spencer	ROW 29 SEAT 18 - YELLOW
Allison	Stamey	ROW 1 - PINK MIDDLE
Karra	Stratton	ROW 24 SEAT 18 - BLUE

ROW 13 - SEAT 18 - PINK Cara Sumpter Swain ROW 3 - SEAT 18 - GREEN Yvette Paula Thomas ROW 33 SEAT 18 - YELLOW Vaughan ROW 19 SEAT 1 - BLUE Polly Waid ROW 33 SEAT 18 - BLUE Julie Werts **ROW 16 - SEAT 18 - GREEN** Shawna Williams ROW 2 - SEAT 1 PINK MIDDLE Julie Windle ROW 27 SEAT 18 - YELLOW Natalie Woelke ROW 9 - SEAT 18 - PINK Carolyn A. Veronica Zamora ROW 11 - SEAT 1 - GREEN **ROW 26 SEAT 18 - BLUE** James Zauner

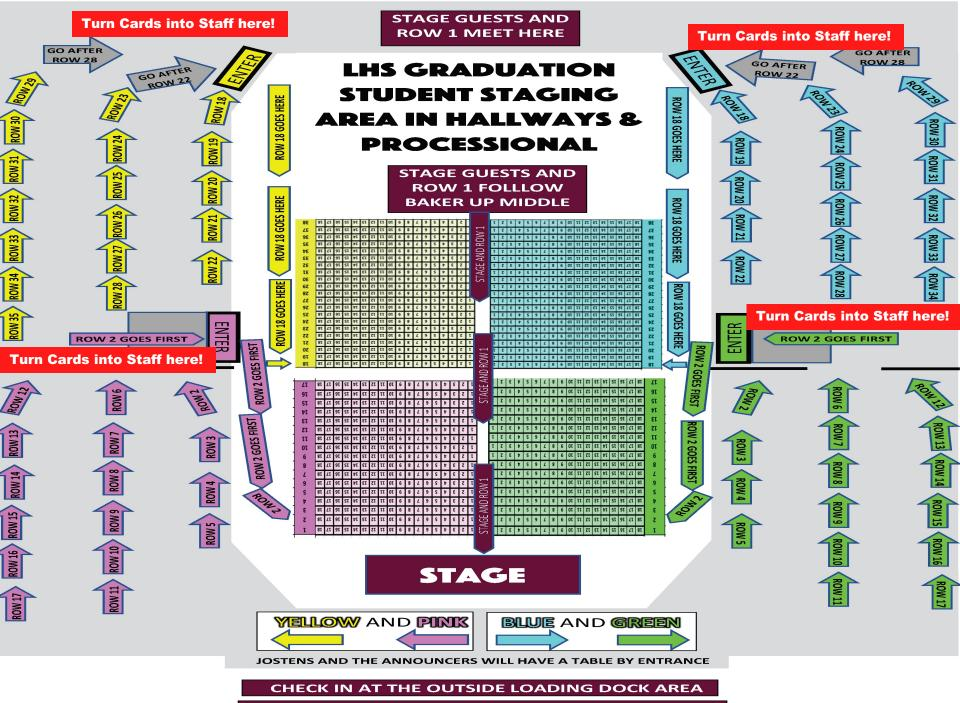




JUST REMEMBER IF YOU ARE PINK OR YELLOW, (those turning left into rows) **YOU LINE YOUR STUDENTS UP IN REVERSE ALPHA ORDER WITH FACULTY ROW** LEADER IN FRONT.



- Faculty Row leaders will lead the graduates into graduation.
- We will enter in four lines by color code (shown on next slide)
- Make sure your row remains standing until all graduates have entered and remain standing through the presentation of colors and Anthem and then they will be directed when to sit
- You will be seated and when time to get your diploma, Mrs. Stamey will guide your row out the right side of the rows and cross the stage going left.

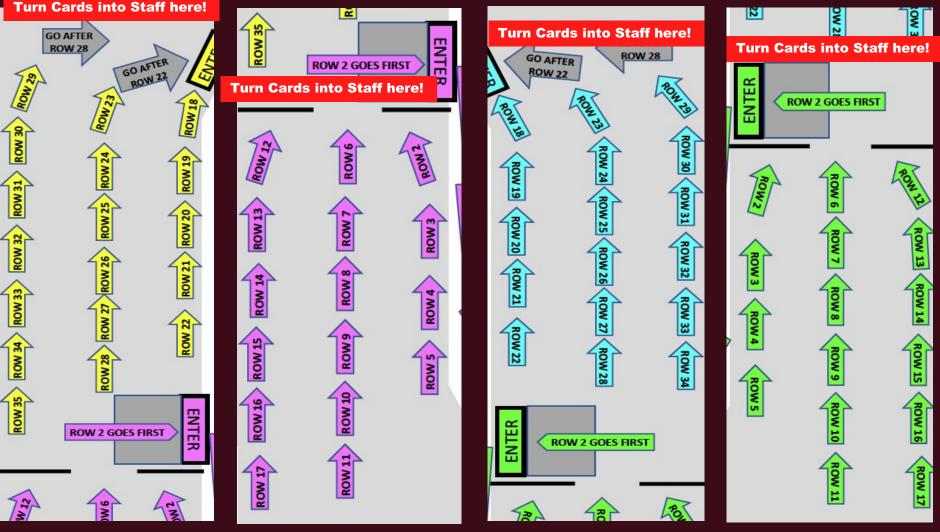


STUDENT SECURITY CHECKPOINT OUTDOORS. ONLY BRING ONE KEY





CLOSER IMAGE OF ROWS







	STAGE			_		76 WORKERS ON ROW
NAME	SEAT	ROW		ROW	SEAT	NAME
B. LINDAMOOD	1	1	18 17 16 15 14 13 12 11 10 9 8 7 6 5 4 3 2 1 1 2 3 4 5 6 7 8 9 10 11 12 13 14 15 16 17 18	1	18 & 2	MOSER/JIMENEZ
D. LEWIS/D. ALAGOOD	1 & 18	2	18 17 16 15 14 13 12 11 10 9 8 7 6 5 4 3 2 1	2	1	J. WILLIAMS
C. SMTH/SWAIN	1 & 18	3	18 17 16 15 14 13 12 11 10 9 8 7 6 5 4 3 2 1	3	18	M. ODLE
T. PIERCE/L. DUNHAM	1&18	4	18 17 16 15 14 13 12 11 10 9 8 7 6 5 4 3 2 1 1 2 11 10 9 8 7 6 5 4 3 2 1 1 2 3 4 5 6 7 8 9 10 11 12 13 14 15 16 17 18	4	1	K. LANCASTER
E. SOMERS/C. JONES	1&18	5	18 17 16 15 14 13 12 11 10 9 8 7 6 5 4 3 2 1	5	18	V. COOPER
J. DOHERTY/J. ISAAC	1 & 18	6	18 17 16 15 14 13 12 11 10 9 8 7 6 5 4 3 2 1 1 1 2 3 4 5 6 7 8 9 10 11 12 13 14 15 16 17 18	6	1	K. SHEERAN
C. ANDREWS	1	7	18 17 16 15 14 13 12 11 10 9 8 7 6 5 4 3 2 1 1 1 2 3 4 5 6 7 8 9 10 11 12 13 14 15 16 17 18	7	1 & 18	A. SHOLIN/M. HEINZ
E. PINKHAM	18	8	18 17 16 15 14 13 12 11 10 9 8 7 6 5 4 3 2 1	8	1	L. MASSENGALE
K. POLY	1	9	18 17 16 15 14 13 12 11 10 9 8 7 6 5 4 3 2 1 1 2 3 4 5 6 7 8 9 10 11 12 13 14 15 16 17 18	9	18	C.WOELKE
I. RAMIREZ	18	10	18 17 16 15 14 13 12 11 10 9 8 7 6 5 4 3 2 1 1 2 3 4 5 6 7 8 9 10 11 12 13 14 15 16 17 18	10	1	H. SCHNITZIUS
V. ZAMORA	1	11	18 17 16 15 14 13 12 11 10 9 8 7 6 5 4 3 2 1	11	18	C. BABB
J. REDUS	18	12	18 17 16 15 14 13 12 11 10 9 8 7 6 5 4 3 2 1 1 1 2 3 4 5 6 7 8 9 10 11 12 13 14 15 16 17 18	12	1	L. JOHNSON
A. RODRIGUEZ	1	13	18 17 16 15 14 13 12 11 10 9 8 7 6 5 4 3 2 1 1 2 3 4 5 6 7 8 9 10 11 12 13 14 15 16 17 18	13	18	C. SUMPTER
D. CHEGWIDDEN	18	14	18 17 16 15 14 13 12 11 10 9 8 7 6 5 4 3 2 1 1 8 2 1 1 10 9 8 7 6 5 4 3 2 1	14	1	C. EDWARDS
L. HARDAWAY	1	15	18 17 16 15 14 13 12 11 10 9 8 7 6 5 4 3 2 1	15	18	L. DODSON
S. WERTS	18	16	18 17 16 15 14 13 12 11 10 9 8 7 6 5 4 3 2 1 1 2 11 10 9 8 7 6 5 4 3 2 1 1 2 3 4 5 6 7 8 9 10 11 12 13 14 15 16 17 18	16	1	R. LASUZZO
J. ELLIOTT	1	17	18 17 16 15 14 13 12 11 10 9 8 7 6 5 4 3 2 1	17	18	C. HAYNES
NAME	SEAT	ROW		ROW	SEAT	NAME
K. GUSTAFSON	18	18	18 17 16 15 14 13 12 11 10 9 8 7 6 5 4 3 2 1 1 2 3 4 5 6 7 8 9 10 11 12 13 14 15 16 17 18	18	1	JERHETTLEE
P. VAUGHAN	1	19	18 17 16 15 14 13 12 11 10 9 8 7 6 5 4 3 2 1 1 2 3 4 5 6 7 8 9 10 11 12 13 14 15 16 17 18	19	18	B. ROBISON
S. JOHNSON	18	20	18 17 16 15 14 13 12 11 10 9 8 7 6 5 4 3 2 1 1 2 3 4 5 6 7 8 9 10 11 12 13 14 15 16 17 18	20	1	B. GREEN
C. BARRIENTOS	1		18 17 16 15 14 13 12 11 10 9 8 7 6 5 4 3 2 1 1 2 3 4 5 6 7 8 9 10 11 12 13 14 15 16 17 18	21	18	B. HERNANDEZ
D. BREWER	18	22	18 17 16 15 14 13 12 11 10 9 8 7 6 5 4 3 2 1 1 2 3 4 5 6 7 8 9 10 11 12 13 14 15 16 17 18	22	1	L. MORENO
N. ADAMS	1	23	18 17 16 15 14 13 12 11 10 9 8 7 6 5 4 3 2 1 1 2 3 4 5 6 7 8 9 10 11 12 13 14 15 16 17 18	23	18	K. CLARK
K. STRATTON	18	24	18 17 16 15 14 13 12 11 10 9 8 7 6 5 4 3 2 1 1 2 3 4 5 6 7 8 9 10 11 12 13 14 15 16 17 18	24	1	H. GENOVA
P. LERWICK	1	25	18 17 16 15 14 13 12 11 10 9 8 7 6 5 4 3 2 1 1 2 3 4 5 6 7 8 9 10 11 12 13 14 15 16 17 18	25	18	T. JENNINGS
J. ZAUNER	18	26	18 17 16 15 14 13 12 11 10 9 8 7 6 5 4 3 2 1 1 10 9 8 7 6 1 5 4 1 3 2 1	26	1	T. SMITH
E. LABEDIS	1	27	18 17 16 15 14 13 12 11 10 9 8 7 6 5 4 3 2 1 1 1 1 1 1 1 1 1 1 1 1 1 1 1 1 1 1 1	27	18	N. WINDLE
K. PAGE	18	28	18 17 16 15 14 13 12 11 10 9 8 7 6 5 4 3 2 1 1 10 9 8 7 6 1 5 4 1 3 2 1	28	1	J. LACKEY
D. CHAGNON	1	29	18 17 16 15 14 13 12 11 10 9 8 7 6 5 4 3 2 1 1 1 1 1 1 1 1 1 1 1 1 1 1 1 1 1 1 1	29	18	T. SPENCER
S. BUMPASS	18	30	18 17 16 15 14 13 12 11 10 9 8 7 6 5 4 3 2 1 1 10 9 8 7 6 1 1 2 1 1 1 1 1 1 1 1 1 1 1 1 1 1 1 1	30	1	M. BEARDEN
D. EDWARDS	1	31	18 17 16 15 14 13 12 11 10 9 8 7 6 5 4 3 2 1 1 1 2 1 1 1 1 2 3 4 5 6 7 8 9 10 11 12 13 14 15 16 17 18	31	18	A. DIERSCHKE
D. GILBREATH	18	32	18 17 16 15 14 13 12 11 10 9 8 7 6 5 4 3 2 1 1 10 9 8 7 6 1 5 4 1 3 2 1	32	1 & 18	R. FRANCIS/L. FARRA
C. KODER/J. WAID	1 & 18	33	18 17 16 15 14 13 12 11 10 9 8 7 6 5 4 3 2 1 1 2 11 12 13 14 15 16 17 18	33	1 & 18	HOVING/THOMAS
NWOKOLO/SAMUELS	1 & 18	34	18 17 16 15 14 13 12 11 10 9 8 7 6 5 4 3 2 1 1 10 9 8 7 6 1 1 2 1 1 1 1 1 1 1 1 1 1 1 1 1 1 1 1	34	1 & 18	L. NEAL/L. SEAMAN
		35	18 17 16 15 14 13 12 11 10 9 8 7 6 5 4 3 2 1 1 2 3 4 5 6 7 8 9 10 11 12 13 14 15 16 17 18	35	1 & 18	MAYES/CAMPBELL
		36	18 17 16 15 14 13 12 11 10 9 8 7 6 5 4 3 2 1 1 2 3 4 5 6 7 8 9 10 11 12 13 14 15 16 17 18	36		
		37	18 17 16 15 14 13 12 11 10 9 8 7 6 5 4 3 2 1 1 2 3 4 5 6 7 8 9 10 11 12 13 14 15 16 17 18	37		
		38	18 17 16 15 14 13 12 11 10 9 8 7 6 5 4 3 2 1 1 1 1 1 1 1 1 1 1 1 1 1 1 1 1 1 1	38		





You will notice that some are sitting in Seat 1, which is on the aisle. Some of you are in Seat 18. Notice the row list and how some of you will need to get your students to the row and let them go to seat 1 while you sit in Seat 18. Just tell them to go to the first seat but don't cross the aisle. We have to have faculty on inside and outside seats to help monitor the graduates.





VIEW FROM THE STAGE OF GRADUATION SETUP!





Lewisville High School s GRADUATION 2021 The Ceremony



- PLEASE MAKE SURE Gentlemen remove hats for the Pledge and National Anthem and any prayer.
- Please keep a watchful eye and supervise.
- MAKE SURE THEY Listen to the speakers
- WE ARE ASKING THE STUDENTS TO Advise THEIR parents and guests concerning audience etiquette. They should not call out during the speeches or musical numbers. Anything that would cause a distraction is inappropriate. No whistling or fog horns will be permitted. Security will remove anyone with unruly behavior.





Presentation of Diplomas...

- Stamey will dismiss the rows...When your row is about to stand to head to the stage, please make sure all graduates have their name cards.
- As each row gets up to receive their diploma the teachers in each row will stand and step back to the row behind so the students can cross over to the right to get in line for their diploma. Then the teachers will stay in their place while they wait for the row to return. When the row returns, just step back to the row behind again, let them in and then take your seat again. <u>Remember to keep your</u> <u>row standing until their whole row has returned.</u>





PASSING OUT DIPLOMAS

- PLEASE DO NOT PASS DIPLOMAS OUT WHEN THEY RETURN FROM THE STAGE!
- The graduates will have the diploma cover for presentation and photos but the diploma isn't in it. You have the diploma in your envelope, so make you you bring it with you to the floor.
- As we end graduation, you can start to pass them down the row to the graduates. You need to make sure every graduate has their diploma before they exit the Star. Each of you will have 17 or less seniors on your row. Some seniors will NOT show.





DIPLOMAS NOT GIVEN OUT

- There might be diplomas left in your envelope since not all seniors are taking part.
- Make sure you place the diplomas not given out back into the envelope and as you exit the field, make sure and turn in your envelope to Ariana or a staff member at the doors. If you don't see them bring it back to the room where you are turning in your hoods and picking up your things. Diplomas will be in the main office for pick by Wednesday, 6/2.



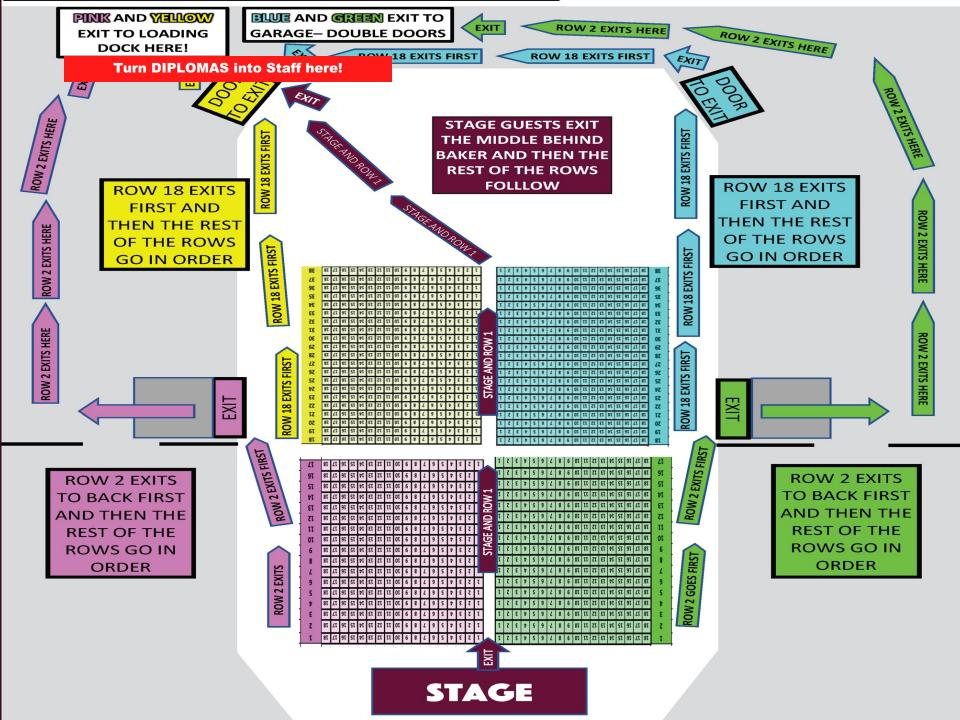
Lewisville High School's GRADUATION 2021 The Recessional



• WHEN THE RECESSIONAL STARTS,

The stage will exit first down the center aisle then the row leaders will exit in the aisle they are now closest to, which is the opposite way you came in.

• EACH FACULTY LEADER WILL ALREADY HAVE DIPLOMAS AND MAY HAND THEM OUT WHILE WAITING TO EXIT AUDITORIUM. AND CONTINUE UNTIL OUTSIDE.







WHEN YOU HAVE ESCORTED YOUR ROW TO THE EXIT AND TURNED IN THE EXTRA DIPLOMAS TO WORKING STAFF, YOU WILL NEED TO RETURN TO THE LOCKER ROOM TO TURN IN YOUR HOOD TO JOSTENS. **REMEMBER TO KEEP YOUR GOWN, CAP** AND TASSEL FOR NEXT YEAR!





THANK YOU FOR YOUR TIME AND DEDICATION TO OUR STUDENTS!

THIS IS OUR FINAL ACCOMPLISHMENT AS EDUCATORS WITH THE CLASS OF 2021! I'M THANKFUL YOUR CELEBRATING THIS VICTORY WITH US!